#### UNITED STATES SECURITIES AND EXCHANGE COMMISSION **WASHINGTON, DC 20549**

#### FORM 8-K

#### CURRENT REPORT

### Pursuant to Section 13 or 15(d) of the Securities Exchange Act of 1934

Date of Report (Date of Earliest Event Reported): June 14, 2019

**REZOLUTE, INC.** (Exact Name of Registrant as Specified in its Charter)

Delaware	000-54495	27-3440894			
(State or Other Jurisdiction of Incorporation)	(Commission File Number)	(I.R.S. Employer Identification No.)			
201 Redwood Shores Pkwy, Suite 3 Redwood City, CA	15,	94065			
(Address of Principal Executive Office	ces)	(Zip Code)			
Registrant's Telephone Number, Including Area Code: (650) 206-4507  (Former Address, Changed Since Last Report)  Check the appropriate box below if the Form 8-K filing is intended to simultaneously satisfy the filing obligation of the registrant under any of the following provisions:					
$\hfill \Box$ Written communications pursuant to Rule 425 under the	he Securities Act (17 CFR 230.425)				
Soliciting material pursuant to Rule 14a-12 under the Exchange Act (17 CFR 240.14a-12)					
Pre-commencement communications pursuant to Rule 14d-2(b) under the Exchange Act (17 CFR 240.14d-2(b))					
□ Pre-commencement communications pursuant to Rule 13e-4(c) under the Exchange Act (17 CFR 240.13e-4(c))					
Securities registered or to be registered pursuant to Section 12(b) of the Act.					

#### Item 9.01 Financial Statements and Exhibits

**Description** 

Exhibit No. 99.1 Corporate Presentation 3Q 2019

#### **SIGNATURES**

Pursuant to the requirements of the Securities Exchange Act of 1934, the Registrant has duly caused this report to be signed on its behalf by the undersigned hereunto duly authorized.

REZOLUTE, INC.

Date: June 14, 2019 By: /s/ Keith Vendola

Name: Keith Vendola Title: Chief Financial Officer Exhibit No. 99.1

<u>Description</u> Corporate Presentation 3Q 2019



### Forward-Looking Statements

Statements in this presentation that are not descriptions of historical facts are forward-looking statements relating to future events, and as such all forward-looking statements are made pursuant to the Securities Litigation Reform Act of 1995. Statements may contain certain forward-looking statements pertaining to future anticipated or projected plans, performance and developments, as well as other statements relating to future operations and results. Any statements in this presentation that are not statements of historical fact may be considered to be forward-looking statements. Words such as "may," "will," "expect," "believe," "anticipate," "estimate," "intends," "goal," "objective," "seek," "attempt," or variations of these or similar words, identify forward-looking statements.

These forward-looking statements by their nature are estimates of future results only and involve substantial risks and uncertainties, including but not limited to risks associated with the uncertainty of future financial results, additional financing requirements, development of new products, successful completion of the Company's proposed restructuring, the impact of competitive products or pricing, technological changes, the effect of economic conditions and other uncertainties detailed from time to time in our reports filed with the Securities and Exchange Commission.

There can be no assurance that our actual results will not differ materially from expectations and other factors more fully described in our public filings with the U.S. Securities and Exchange Commission, which can be reviewed at www.sec.gov.



### Rezolute: a Metabolic & Orphan Disease Company

RZ358	Antibody for an <b>ultra-orphan</b> indication, Congenital Hyperinsulinism (CHI), potential first in class and best in class therapy
RZ402	Oral Plasma Kallikrein Inhibitor (PKI) for Diabetic Macular Edema (DME) with in vivo pharmacology demonstrating comparable efficacy relative to anti-VEGF therapies
AB101	Weekly insulin with the potential to transform insulin management by reducing therapeutic burden and improving compliance

Transformative therapies targeting well-known genetic pathways and mechanisms of action



Copyright 2019.

### Diversified Pipeline at Multiple Stages of Development

Program	Description	Preclinical Phase 1 Phase 2
RZ358	Antibody for CHI	Phase 2b dosing anticipated 2H'19
RZ402	Oral PKI for DME	IND anticipated mid- year '20
AB101	Weekly insulin	Top-line results anticipated 2H'19

Multiple near-term inflection points anchored by a late-stage orphan program



Copyright 2019.

# **RZ358**

RZ402 AB101

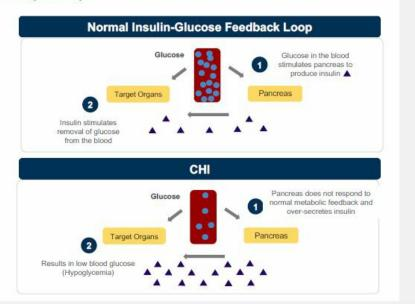




Copyright 2019.

### Congenital Hyperinsulinism (CHI)

- · Ultra-rare disease
- Caused by one of 11 known mutations, leading to excessive insulin secretion
- Most common cause of persistent hypoglycemia in infants and children
- Persistent hypoglycemia increases risk of neurologic complications, coma and death
- Signs/symptoms often not recognized until life-threatening
- Patients and families live in fear of hypoglycemia
- · Existing therapies are suboptimal





Copyright 2019.

### Observational Study Demonstrates Unmet Need



#### Continuous Glucose Monitoring (CGM) for Two Weeks: Summary of Results

- Blood glucose <70 mg/dL is hypoglycemia</li>
- On average, patients had ~3 hours / day (~180 min) of hypoglycemia, even on standard of care (SOC) medications
- · Younger subjects are particularly vulnerable

Glucose Threshold (mg/dL)	All Patients		Patients on SOC Medication	
	All Ages (N = 22)	2-6 Year Olds (N = 12)	All Ages (N = 15)	2-6 Year Olds (N = 9)
<70	174	207	174	223
<60	56	74	54	81
<50	15	22	14	24

CGM reveals current therapies are ineffective at controlling hypoglycemia



#### Potential First and Best in Class Therapy for CHI **RZ358 Preclinical** Clinical CMC Market Mechanism Fully humanized Multiple animal models Safe and well-tolerated · Fully enabled · Ultra-orphan monoclonal antibody demonstrate dose-· Phase 1 and 2 studies · Phase 2b-ready · Priority review voucher dependent improvement · Allosteric mechanism of show proof of concept in hypoglycemia with no action (MOA) down · Phase 2b-ready hyperglycaemias modulates insulin effects · Chronic toxicology when insulin is elevated complete MOA is uniquely suited for CHI

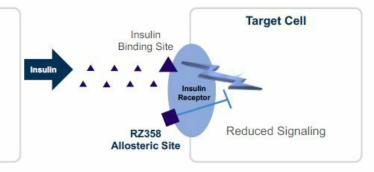


Copyright 2019.

### Unique Mechanism Attenuates Insulin Effects

#### Pancreatic Beta-Cell

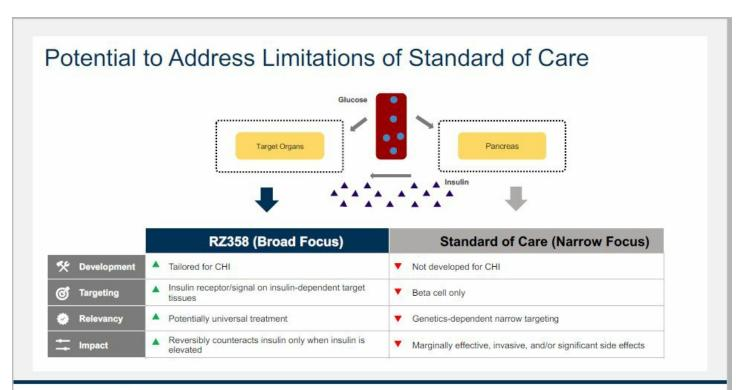
- Eleven known distinct gene defects
- Failure to suppress insulin secretion in the setting of hypoglycemia



- · High affinity binding to the insulin receptor at the allosteric site
- · Highly selective to the insulin receptor (no IGF-1 interaction)
- · Insulin still binds and signals
- · Dims the insulin signal when insulin is elevated



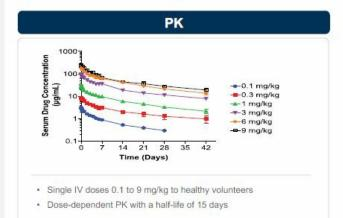
Copyright 2019.



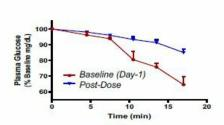


Copyright 2019.

### Phase 1 – Completed Proof of Mechanism



### Hyperinsulinism: Insulin Tolerance Test



- RZ358 uniformly prevents hypoglycemia following insulin administration
- · PK-PD correlation (dose-response)
- No hyperglycemia
- Effect persists for 2 weeks

Safe and well-tolerated



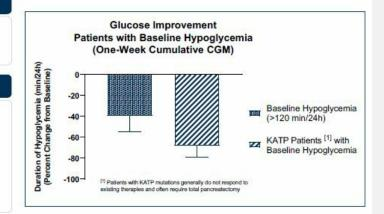
### Phase 2a – Completed Proof of Concept

#### Design

- · Single IV doses of 1 to 9 mg/kg in patients with CHI
- . Ages ≥ 12 in Europe and ≥ 18 in the US

#### Results

- · PK comparable with healthy volunteers
- Baseline and post-treatment CGM
  - Up to 70% improvement in patients with baseline hypoglycemia
  - No hyperglycemia
  - Effect persisted for 2 weeks, consistent with Ph1 PK/PD
  - Established proof-of-concept in CHI patients
- · Safe and well-tolerated



12



### 2H '19 Phase 2b Study Overview

- · Design: Open-label, repeat-dose study in 4 sequential dosing cohorts
- Population: CHI ≥ 2 years old with baseline hypoglycemia (<70 mg/dL for ≥ 2 hours per day by CGMS)
- Principal assessments / endpoints: Duration of hypoglycemia measured by CGMS
- Interim Analysis: Open label design provides opportunity for interim discussions with health authorities

		Indu	ction		Extende	d Dosing
Dosing Cohort		Weekly RZ358 for 4 weeks (mg/kg)			RZ358 for 8 weeks	
Week	Week 1	Week 2	Week 3	Week 4	mg/kg	Interval
1	3	3	3	3	3	14 Days
2	6	6	6	6	6	14 Days
3	9	9	9	9	9	14 Days
4	3	6	9	12	9	14 Days



RZ358 RZ402





Copyright 2019.

### Diabetic Macular Edema (DME)

Primary Vision Complication Associated with Diabetes

#### **Increased Retinal Vascular** Permeability

Leakage of fluid from vascular compartment into the retina



#### Macular Edema Swelling of the central macula

#### **Progressive Vision Loss** and Blindness



#### Risk factors

- · Elevated blood glucose
- High blood pressure
- · Duration of diabetes

#### Large and growing population

- 750,000+ people in US
  21M+ worldwide

#### Leading cause of blindness in working age adults



Copyright 2019.

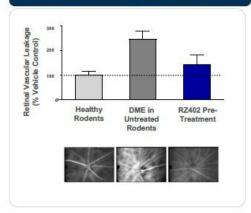
#### Potential Best and First in Class Therapy for DME **RZ402 Preclinical Target Profile** Clinical Mechanism Plasma kallikrein Suppresses Pre-IND meeting Oral dosage inhibitor targeting vascular leakage completed · Daily dosing vascular leakage by 90% or more · Clear path towards Large market Potent target Animal toxicology Phase 1 initiation pending inhibition in rat, monkey, and human plasma



Copyright 2019.

### Systemic Administration Reduces Retinal Vascular Leakage

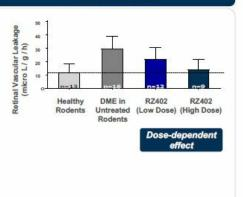
### Dosing with RZ402 at Onset of Model Induction Prevents Formation of DME



#### **Efficacy Achieved**

- Up to 90% reduction in DME Measures
- Works in both a preventive and interventional setting
- On par with VEGF therapies in similar models

#### Dosing with RZ402 after Onset of DME Reverses DME

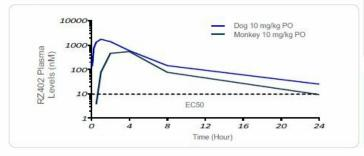


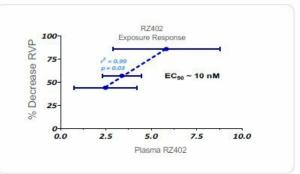


Copyright 2019.

### Exposure-Response Predicts Once Daily Dosing

ANIMAL MODEL	END POINT	RZ402 DOSE (SC ROA)	INHIBITION
Hypertension	Retinal Plasma Leakage	0.2 - 0.4 mg/kg/day	60-90%
Diabetes	Retinal Plasma Leakage	0.25 - 0.6 mg/kg/day	43-86%
Diabetes	Hematoma Expansion	0.4 mg/kg/day	85%
Retinal Hemorrhage	Retinal Leukostasis	1 mg/kg/day	>90%

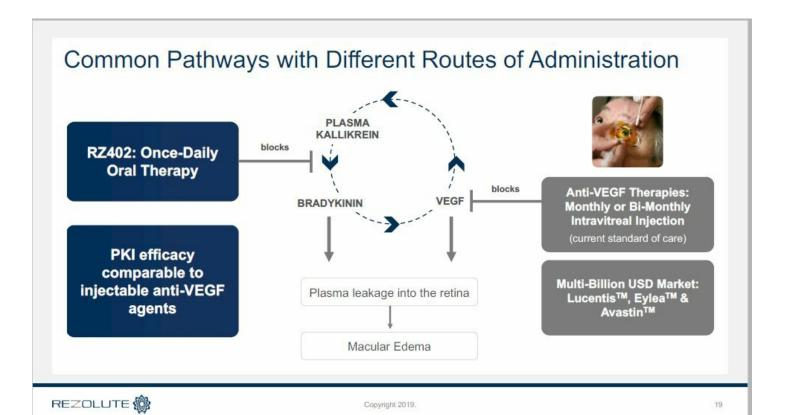




Efficacious concentrations exceeded for the full 24 hour dosing interval after oral administration to dogs and monkeys



Copyright 2019.



RZ358 RZ402 **AB101** 





Copyright 2019.

### Potential Best and First in Class Super Long Acting Basal Insulin

### **AB101**

#### Mechanism

- Uniform pegylatedinsulin microspheres enabling controlled and sustained long-acting release
- Proprietary microsphere platform

#### **Preclinical**

- Proof-of-concept in 3 species presented at ADA
- Peak-less steady-state profile supports weekly dosing
- Efficacious doses in animals translatable to human dosing

#### Clinical

- Phase 1 clinical study dosing initiated in 3Q '17
- Data read out anticipated 2H '19

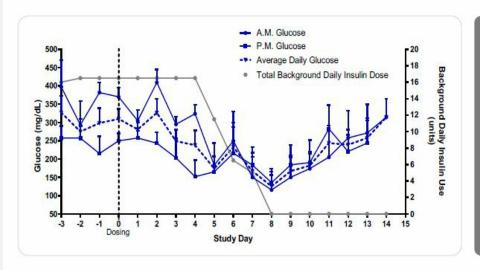
#### **Target Profile**

- >\$20 billion insulin market
- No therapies >24-36 hours
- Weekly subcutaneous injection



Copyright 2019.

### In Vivo Proof of Concept – AB101 Dosing in Diabetic Mini Pigs



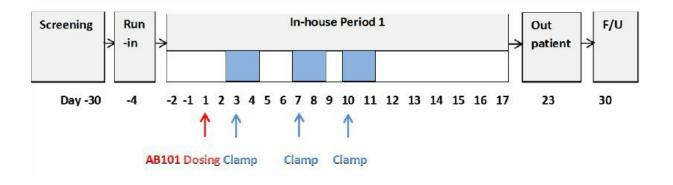
- Near-normalization of both fasting AND post-meal glucose
- Reduction and removal of background insulin
- Reduction in glucose variability (intra-day and inter-day



Copyright 2019.

### Phase 1 – First-in-Human Study Overview

- Single ascending dose study underway assessing the safety and tolerability, pharmacokinetics, and pharmacodynamics of AB101 in subjects with Type 1 Diabetes Mellitus
- Objective is to show a safe, sustained, and relatively peak-less PK-PD profile that enables extended release dosing



REZOLUTE 🛞

Copyright 2019.

## **MILESTONES**





Copyright 2019.





